

# Kindergarten English Curriculum Sample

Do you want your child to get good grades? Maybe move more quickly through a subject? Get accepted by a high-achieving magnet school? Become a valedictorian? Get a successful job earning an excellent wage?

### Our strong English curriculum can help your student reach his or her goals!

Whatever your child's academic goals, A Grade Ahead's Enrichment at Home Program can help him or her achieve them!

In our monthly English enrichment program, your child will develop strong critical-thinking and analytical skills through challenging and motivational lessons and homework exercises.

We make it easy to implement at home! Here's how it works:

- **1. Learn a lesson:** New topics are introduced each week. (Older students can teach themselves with our easy-to-understand lesson. Younger students may need to be assisted by a parent.)
- **2. Complete four days of homework** including critical-thinking, comprehension, and vocabulary exercises. (Select the time and place to complete the homework around your schedule.)
- 3. Check your student's success with the answers provided.
- 4. Enter scores in our Parent Portal to follow your student's achievements.

### Want to see how A Grade Ahead works first-hand?

We have attached an entire lesson and one day's worth of homework for you to print out and try.







## Lesson Booklet Sample Kindergarten English

Print it out and try it!





### Uppercase and Lowercase Letters

### A. Uppercase Letters

We see uppercase letters everyday! We see them at the beginning of our names, the names of places,

states, months, and days of the week. We also see uppercase letters used when the alphabet is written out.



Example: A, B, C, D, E, F...etc.

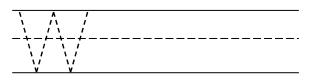


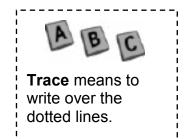
Example: What letter comes after the letter J?

Go through the alphabet until you get to the letter J. The letter that comes after the letter J will be your answer. *Answer:* K



**Example:** *Trace* over the letter and practice writing it 2 times.





Follow the shape of the uppercase letter, making sure that the letter is written in the lines and looks as close as possible to the example letter given.

### **B. Lowercase Letters**

Lowercase letters are the smaller version of uppercase letters. They will almost always be written after an uppercase letter and are used to write and form words in sentences, phrases, and poems.



Example: a, b, c, d, e, f...etc.

**Example:** Trace over the letter and practice writing it 2 times.







Questions? Call 866.628.4628, chat at **enrichmentathome.com**, or email **enrichmentathome@agradeahead.com**.

### Student Goals:

 I will be able to identify and write my letters in upper and lower case. Follow the shape of the lowercase letter, making sure that the letter is written in the lines and looks as close as possible to the example letter given.

<u>Note:</u> When writing the letters, pay close attention to letters that need tails and letters that need to be dotted.

\_\_\_\_\_



Example: Circle the correct uppercase letter.

s Y T S Z B	S
-------------	---

The lowercase letter is given to you. You have to look at the uppercase letters and choose the one that matches with the lowercase letter.

#### Answer: S



Example: Circle the correct lowercase letter.

The uppercase letter is given to you. You now have to look at the other lowercase letters and choose the one that matches with the uppercase letter.

### Answer: k



**Teaching Tip:** <u>Play this game with the students if there is spare time</u> <u>left after the instructions and day 1.</u>

Open a book, point to a letter and have your student(s) tell you what letter it is. Then have the student(s) tell you if it's an uppercase or lowercase letter. <u>Chicka Chicka Boom Boom</u> is a helpful book that we recommend to use when your student(s) are learning the letters of the alphabet.





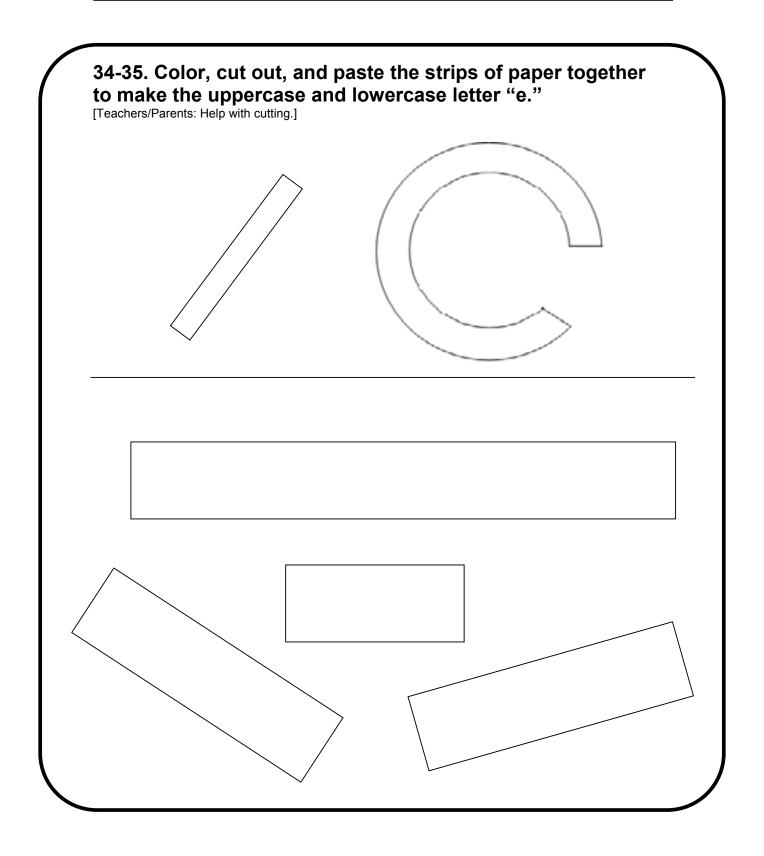
Week: 1 - Day		1
---------------	--	---

_/ \		
 {}		
alphabet get its	bet is missing s s missing letters	
alphabet get its		



 $\checkmark$ 





Register online today!

Week: 1 – Day 1							
1-6.	Parent check.	7-17.	C, F, H, J, L, O, R, T, V, X, Z				
18-25.	a, z, c, j, e, y, g, n	26-33.	B, Q, D, O, P, M, R, F				
34-35.	Parent check. Supervise child while cutting and pasting.						

Register online today!

1





### Now, more than ever, kids need supplemental education!

A Grade Ahead's Enrichment at Home program makes it easy for you to help your students get caught up - and even stay ahead of - their peers. Our students are top performers at the heads of their classes who get into Ivy League schools and perform well on standardized tests. They reach their goals of becoming doctors, engineers, and other well-paid professionals.

### Why Enrichment at Home?

- 1. Our curriculum is outstanding, with clear lessons and worksheets that are challenging and interesting. They are not boring and repetitive like some other programs.
- 2. Our parents love us, with more than 90% referring us to their friends and families year after year. See what real parents are saying in "Our Results".
- 3. It's flexible. You decide what curriculum your child needs and when to complete the lessons and worksheets.
- 4. It's cost-effective. We provide everything you need to implement our enrichment program, starting at \$50 per month, with many discount options offered.

### **Build Your Own Program**

your home each month for \$50/month. Commit to six months and save \$50! To see other discounts, visit our <u>Pricing page</u>. Whether your child is ahead of his or her peers or has some catching up to do, the Enrichment at Home program allows you to select the lessons your child will receive. By reviewing our curriculum calendar, you can look at each month's topics and decide what is best for your child. Visit our **Math** or **English** web pages, and choose the grade you want to review. You will find the details on the right-hand side. When registering, you can specify which month you want to receive. If your student is on pace with his or her peers, simply register, and we will send you the current month of curriculum. We can always make adjustments if the work is too hard or too easy.



Is your student ready to join the 25,000 other students who have benefited from our pragmatic, effective approach? Register today to see what A Grade Ahead can do for your family.





Questions? Call 866.628.4628, chat at enrichmentathome.com, or email enrichmentathome@agradeahead.com.

Our monthly curriculum is delivered to